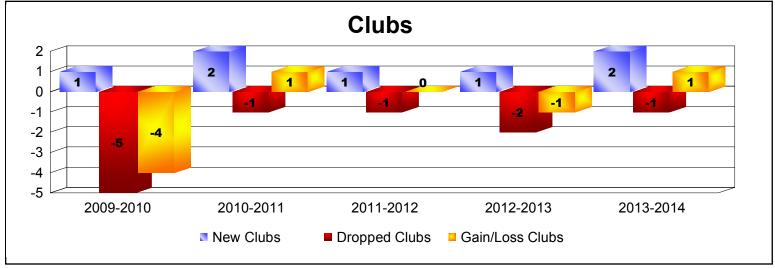
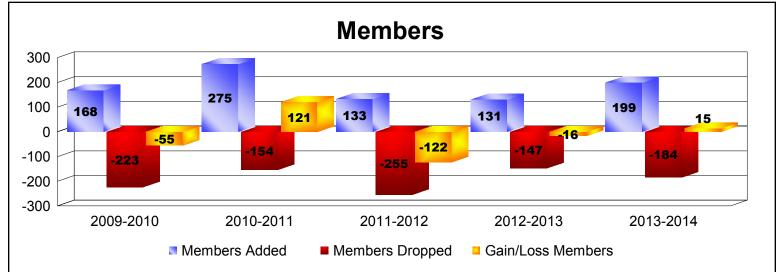
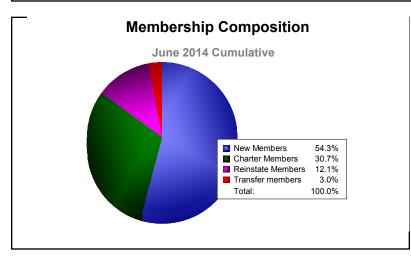
District B 7

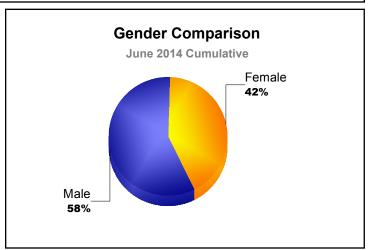
As of June 2014 Cumulative

Year	New Clubs	Dropped Clubs	Gain/ Loss Clubs	New Members	Charter Members	Reinstate Members	Transfer Members	Total Member Added	Total Members Dropped	Gain/ Loss Members
2009-2010	1	-5	-4	89	66	9	4	168	-223	-55
2010-2011	2	-1	1	124	102	46	3	275	-154	121
2011-2012	1	-1	0	93	30	6	4	133	-255	-122
2012-2013	1	-2	-1	76	21	28	6	131	-147	-16
2013-2014	2	-1	1	108	61	24	6	199	-184	15
Average	1	-2	-1	98	56	23	5	181	-193	-11









MBR0065 Page 1 of 1 9/2/2014 12:32:33PM